



- MATERIAL OF CONSTRUCTION IS MILD STEEL.
- 2-4 MILS BLACK WRINKLE POWDER COAT.



PEDESTALPRO.COM 1-800-660-3072

UNLESS OTHERWISE SPECIFIED DIMENSIONS ARE IN INCHES TOLERANCES: FRACTIONAL ± 1/32 ANGULAR: ±2° TWO PLACE DECIMAL ±0.010 THREE PLACE DECIMAL ±0.005

INTERPRET GEOMETRIC TOLERANCING PER: ASME Y14.5 -2009

):		NAME	DATE
	DRAWN		
	CHECKED		
	PPOPPIETA DV	AND CONFID	FΝΤΙΔΙ

THE INFORMATION CONTAINED IN THIS DRAWING IS THE SOLE PROPERTY OF PEDESTALPRO LLC. ANY REPRODUCTION IN PART OR AS A WHOLE WITHOUT THE WRITTEN PERMISSION OF PEDESTALPRO LLC IS PROHIBITED.

INSTALLATION

Wednesday, August 18, 2021 2:21:59 PM

SIZE PART NO. 66TOW-PRO-001-CRS **REV**

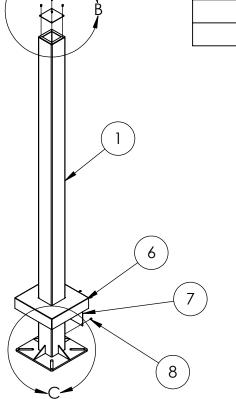
WEIGHT: 192.650

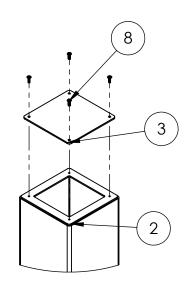
TITLE:

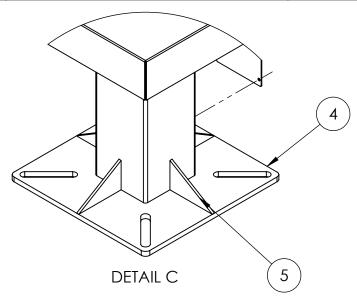
NO SCALE

SHEET 1 OF 9

ITEM NO.	PART NUMBER	DESCRIPTION	QTY.
1	66TOW-PRO-001-CRS	6X6 MILD STEEL TUBE	1
2	66TOW-PRO-001-CRS TOP PLATE	TOP PLATE	1
3	66TOW-PRO-001-CRS TOP ACCESS	TOP ACCESS	1
4	PLTBAS-16-6 PLATE	16" BASE PLATE	1
5	PLTBAS-16 GUSSET	GUSSET	4
6	PLTCOV-16-6	16" COVER PLATE	1
7	PLTACC-510	STANDARD ACCESS COVER	1
8		8-32 X 1/2" PAN HEAD SCREW	8







DETAIL B

NOTES:

- SEE STANDARD PREPARATION AND COATING INSTRUCTIONS FOR COATING PROCEDURE AND COLOR.
 SEE STANDARD PACKAGING INSTRUCTIONS FOR PACKAGING
- PROCEDURE.



PEDESTALPRO.COM 1-800-660-3072

UNLESS OTHERWISE SPECIFIED: DIMENSIONS ARE IN INCHES TOLERANCES: FRACTIONAL±1/32 ANGULAR: ±2° TWO PLACE DECIMAL ±0.010 THREE PLACE DECIMAL ±0.005

INTERPRET GEOMETRIC TOLERANCING PER: ASME Y14.5 -2009

NAME DATE DRAWN CHECKED PROPRIETARY AND CONFIDENTIAL

THE INFORMATION CONTAINED IN THIS DRAWING IS THE SOLE PROPERTY OF PEDESTALPRO LLC. ANY REPRODUCTION IN PART OR AS A WHOLE WITHOUT THE WRITTEN PERMISSION OF PEDESTALPRO LLC IS PROHIBITED.

TITLE:

ASSEMBLY

Tuesday, May 25, 2021 2:39:26 PM

SIZE PART NO.

NO SCALE

REV

WEIGHT: 192.650

66TOW-PRO-001-CRS

SHEET 2 OF 9